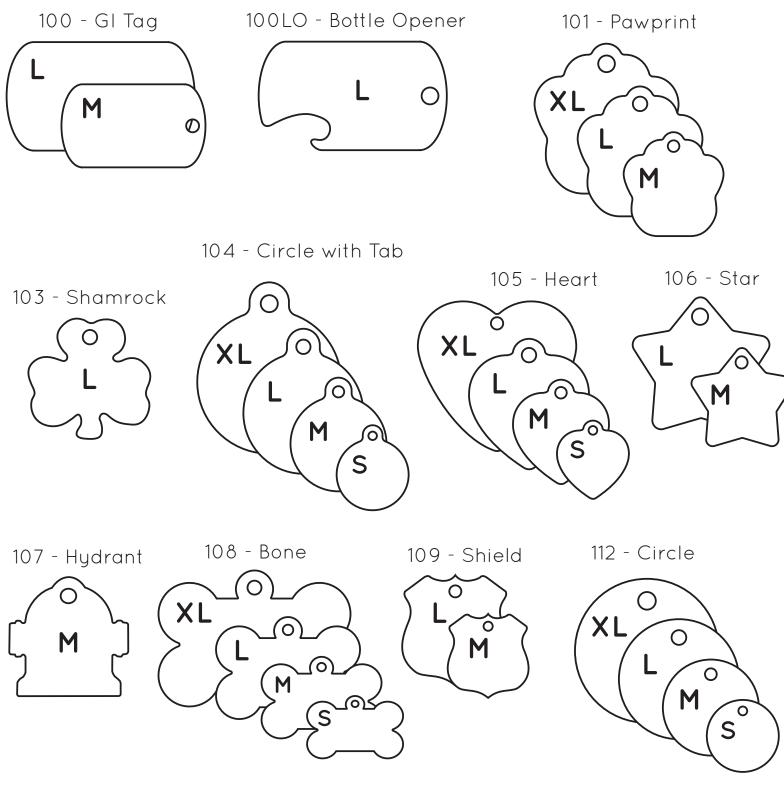
ENGRAVABLES* PG.1 For any questions, please email us at team@chewbarka.com *Images are to size.



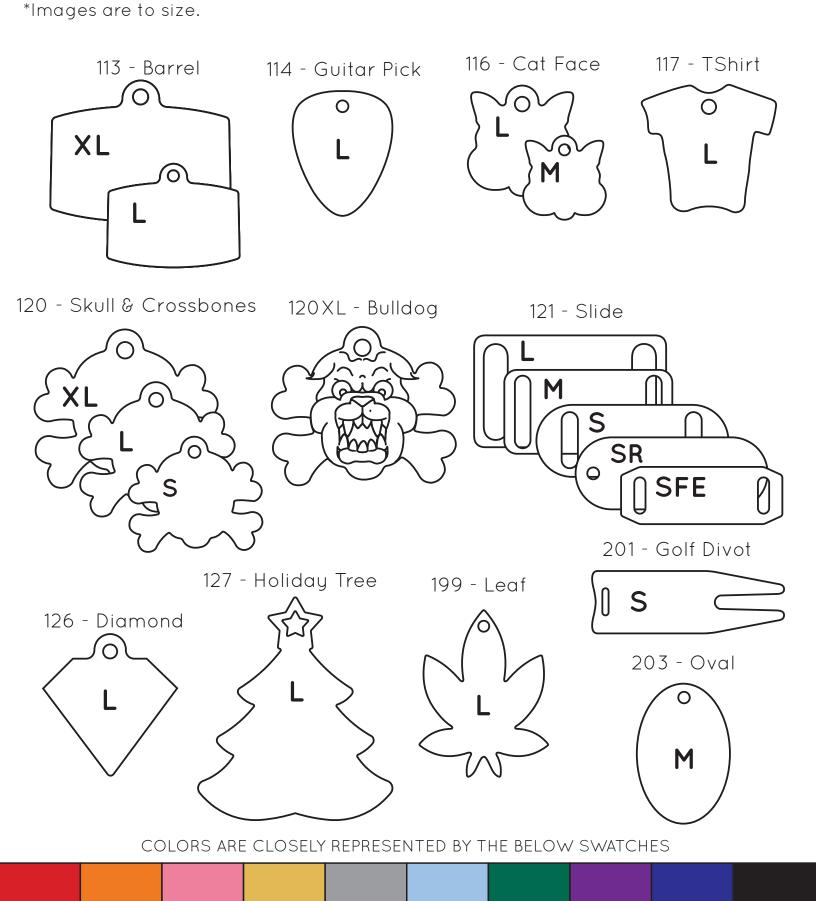


COLORS ARE CLOSELY REPRESENTED BY THE BELOW SWATCHES

Stainless Steel **Brass** Tumbled Satin Finish **Gold Plated** Nickel Plated Tumbled

ENGRAVABLES* PG.2 For any questions, please email us at team@chewbarka.com





Tumbled Satin Finish

Stainless Steel

Tumbled

Gold Plated

Brass

Nickel Plated

ENGRAVABLES* PG.3 For any questions, please email us at team@chewbarka.com *Images are to size.



300 - Luggage Tag

310(Thick)/311(Thin) - Business Card

318MFE Wristband

317LFE Wristband

317LRE Wristband

COLORS ARE CLOSELY REPRESENTED BY THE BELOW SWATCHES

Tumbled Satin Finish

Stainless Steel

Tumbled

Gold Plated

Brass

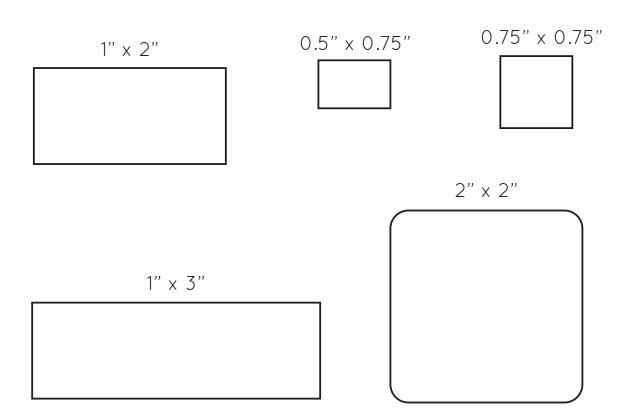
Nickel Plated

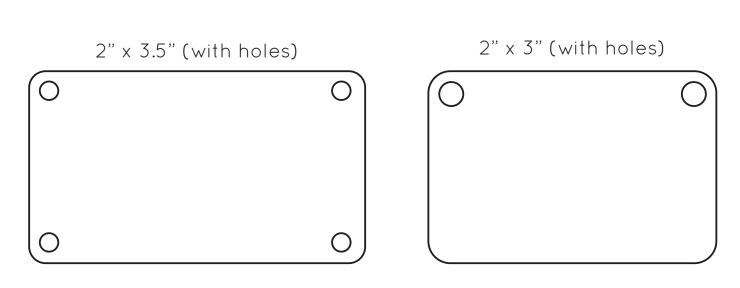
ENGRAVABLES* PG.4 For any questions, please email us at team@chewbarka.com

*Images are to size.



319 - Industrial Plates





COLORS ARE CLOSELY REPRESENTED BY THE BELOW SWATCHES